NAEP 2024 Facts for Teachers



National Assessment of Educational Progress

What is NAEP?

The National Assessment of Educational Progress (NAEP) is an integral measure of academic progress over time. It is the largest nationally representative and continuing assessment of what our nation's students know and can do in various subjects such as civics, mathematics, reading, science, technology and engineering literacy, U.S. history, and writing. The program also provides valuable insights into students' educational experiences and opportunities to learn in and outside of the classroom. Elected officials, policymakers, and educators all use NAEP results to develop ways to improve education.

NAEP is a congressionally mandated program administered by the National Center for Education Statistics (NCES), within the U.S. Department of Education and the Institute of Education Sciences.

What NAEP assessments will be administered in 2024?

The 2024 program will include:

- Assessments in mathematics and reading at grades 4, 8, and 12 and science at grade 8
- Pilot testing in mathematics and reading at grades 4 and 8, to help improve future NAEP assessments and ensure that they continue to be a reliable measure of student achievement
- Survey questionnaires for participating students, teachers, and principals, to provide a better understanding of factors that may be related to students' learning*

The assessments will be administered between January 29 and March 8, 2024.

Results will be released at the national, state, and select urban district levels for the mathematics and reading assessments at grades 4 and 8. National results will be released for the science assessment at grade 8 and mathematics and reading assessments at grade 12. Additionally, some schools and students may be selected to participate in special studies.

- American Indian and Alaska Native students participating in the NAEP mathematics and reading assessments at grades 4 and 8 will also be included in the National Indian Education Study (NIES). NIES describes the condition of education for American Indian and Alaska Native (AI/AN) students in the United States.
- High schools selected for grade 12 assessments will also participate in the High School Transcript Study, which involves the collection of student transcripts and course catalogs in order to examine coursetaking patterns of students and relate those patterns to educational achievement and NAEP assessment data.

"As a teacher, my constant focus is to help students make progress in the classroom. NAEP helps with this mission by creating a common measure of student achievement across the country."

— Iris Garcia, Teacher, Biscayne Elementary Community School, Miami Beach, Florida

What can teachers and students expect?

Participating students will complete:

- Subject-area questions in mathematics, reading, or science
- Survey questionnaires that provide valuable information about their educational experiences and opportunities to learn both in and outside of the classroom

It takes participating students approximately 2 hours to complete the assessments. This includes transition time, directions, and completion of survey questionnaires. A broad range of accommodations are provided for students with disabilities and English learners.

Some students will be assessed on NAEP-provided Surface Pros and some students will be assessed on NAEP-provided Chromebooks, in order to inform the program's transition to using devices that are most familiar to students.

Teachers do not need to prepare their students to take the assessment, but they should encourage students to do their best.

Who will administer NAEP? What do schools need to provide on the day of the assessment?

NAEP representatives will administer the NAEP assessment and provide significant support to schools on assessment day. They will bring all necessary materials and equipment, including the Surface Pros and Chromebooks to assess the students.

Schools will only need to provide space for students to take the assessment, desks or tables, and an adequate number of electrical outlets in the assessment location.

 NAEP will also ask to utilize school-based Internet when possible—as the program continues to examine a shift toward online assessments. NAEP representatives will contact your district in the coming months to learn more about your schools' internet capabilities.

How are schools and students selected for NAEP?

Schools are selected as part of a carefully designed sampling process that ensures NAEP-selected schools and students are representative of all schools and students across the United States.

How is NAEP different from our state assessment?

NAEP serves a different role than state assessments. While states have their own unique assessments with different content standards, the same NAEP assessment is administered in every state, providing a common measure of student achievement.



NAEP and Teachers

HOW ARE TEACHERS ESSENTIAL PARTNERS IN NAEP?

Schools and students selected to participate in NAEP represent schools and students across the country. Teachers make an important contribution by encouraging their students to participate and to give their best effort; this helps ensure that NAEP results provide the most accurate measure possible of student achievement across the country. To learn more about NAEP and view FAQs for teachers, visit https://nces.ed.gov/nationsreportcard/educators/.

WHY ARE STUDENTS, TEACHERS, AND PRINCIPALS ASKED TO COMPLETE SURVEY QUESTIONNAIRES?

In addition to subject-area questions, students participating in NAEP are asked to complete a survey questionnaire. Results from the questionnaire help put student achievement results into context, allow for meaningful comparison between student groups, and offer important insights for educators, policymakers, and researchers to better understand students' educational experiences in the United States.

Teachers of students participating in NAEP are also asked to complete a survey questionnaire. The NAEP teacher survey questionnaire gathers information on teacher training and instructional practices. The questionnaire will be delivered via an online format, but teachers can request a paper-andpencil version. There is no teacher questionnaire for the grade 12 assessments. Principals or school administrators of students participating in NAEP are asked to complete a survey questionnaire that provides information about school policies and characteristics. The questionnaire will also be delivered via an online format, but a paper-and-pencil version is available upon request.

To learn more about NAEP survey questionnaires and view student, teacher, and school questionnaires from previous years, visit

https://nces.ed.gov/nationsreportcard/survey_questionnaires.aspx.

HOW CAN TEACHERS USE NAEP RESOURCES AND DATA TO HELP STUDENTS?

You can use the NAEP Questions Tool

(https://nces.ed.gov/nationsreportcard/nqt) to view released NAEP items and create customized assessments for your classroom. You can compare your students' performance with their peers in your state and across the nation. Teachers, students, and parents can access information and also compare results for various demographic groups. Most released items include a scoring guide, sample student responses, and performance data.

The NAEP Data Explorer

(https://www.nationsreportcard.gov/ndecore) is a powerful tool that allows you to examine the relationships between student performance and factors like instructional practices, school resources, and more.

HOW DO THE NAEP ONLINE DASHBOARDS HELP TEACHERS EXPLORE NAEP RESULTS AND MORE?

The Achievement Gaps Dashboard lets users explore achievement gaps that reveal significant differences in assessment scores between two groups of students (e.g., male and female students or White and Black students). You can also examine the latest national results in all the NAEP subjects and students' educational experiences by school type with the new Public, Private, and Charter Schools Dashboard.

View the Achievement Gaps Dashboard at https://www.nationsreportcard.gov/dashboards/achievement_gaps.aspx.

The Public, Private, and Charter Schools Dashboard is available at

 $\underline{https://www.nationsreportcard.gov/dashboards/schools_dashboard.aspx.}$

The School Pulse Panel (<u>https://ies.ed.gov/schoolsurvey/spp/</u>) is a study collecting information on the impact of the COVID-19 pandemic (i.e., learning mode, school staffing, or supply chain) from a national sample of elementary, middle, high, and combined public schools.

HOW LONG HAS NAEP BEEN AROUND?

NAEP was first administered in 1969 to measure student achievement nationally. In 1990, NAEP was administered at the state level for the first time. The NAEP Trial Urban District Assessment (TUDA) program, which measures student achievement in some of the nation's large urban districts, began in 2002. The program has come to be recognized as the gold standard of large-scale assessments due to its high technical quality and rigorous design and methodology.

NAEP Results

The results of NAEP are released as The Nation's Report Card. Depending on the assessment, NAEP results are available for the nation, states, and select urban districts that participate in TUDA. Results are also available for different student groups based on factors such as race/ ethnicity, gender, school location, and more. NAEP is not designed to collect or report results for individual students, classrooms, or schools. Within a school, just some of the student population participates, and student responses are combined with those from other participating students to produce the results.

You can access data from previous assessments at <u>https://nces.ed.gov/nationsreportcard/naepdata</u> and explore the most recent results at <u>https://www.nationsreportcard.gov/</u>.

As part of main NAEP, students in grades 4 and 8 are scheduled to be assessed at the national and state levels in mathematics and reading every 2 years. Under the Elementary and Secondary Education Act, districts and states that receive Title I funds are required to participate in these biennial assessments. Other subjects are assessed periodically. NAEP long-term trend assessments allow the performance of today's students to be compared with students since the early 1970s and are administered periodically to 9-, 13-, and 17-year-olds.



RECENT NAEP RESULTS

Results from the NAEP assessments are released as they become available, following comprehensive scoring and analysis. Results from the 2022 Main NAEP results were released in October 2022. Below are highlights from this assessment, which is available at <u>https://nces.ed.gov/nationsreportcard/</u>.

2022 NAEP READING AND MATH ASSESSMENT AT GRADES 4 AND 8

In 2022, the average reading score at both fourth and eighth grade decreased by 3 points compared to 2019. In 2022, the average fourth-grade mathematics score decreased by 5 points and was lower than all previous assessment years going back to 2005; the average score was 1 point higher compared to 2003. The average eighth-grade mathematics score decreased by 8 points compared to 2019 and was lower than all previous assessment years going back to 2003.

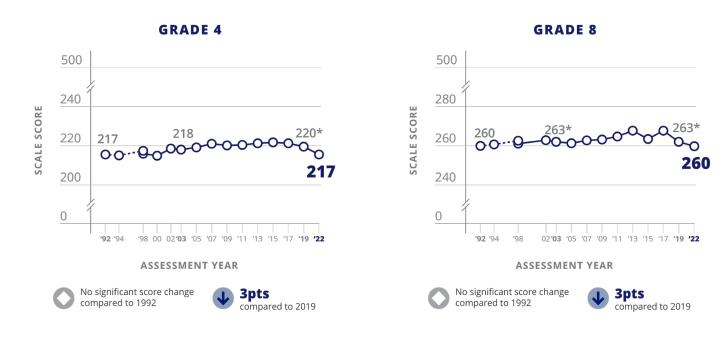
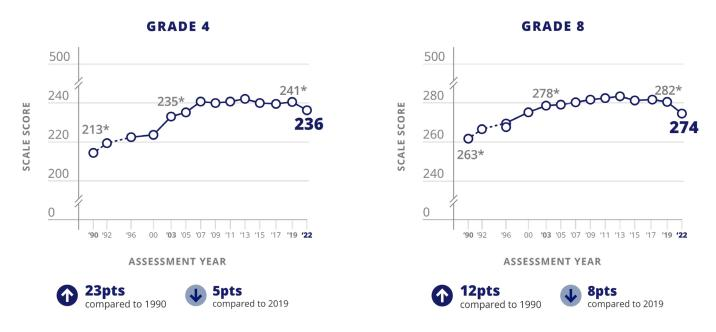


FIGURE | Trend in fourth- and eighth-grade reading average scores

FIGURE | Trend in fourth- and eighth-grade mathematics average scores



More About NAEP

To learn about upcoming NAEP assessments, download NAEP reports, and access sample questions, visit <u>https://nces.ed.gov/nationsreportcard</u>. Explore the latest NAEP results at <u>https://nationsreportcard.gov</u>.

Visit <u>https://nces.ed.gov/nationsreportcard/about/covid19.aspx</u> for more information about NAEP health and safety protocols.

Learn what NAEP means for schools that are selected to participate and get the latest NAEP news in *Measure Up: NAEP News for the School Community*, available online at https://nces.ed.gov/nationsreportcard/about/schools.aspx.

To hear teachers share their thoughts about why NAEP results are important, view the video *Introducing NAEP to Teachers* at


https://nces.ed.gov/nationsreportcard/participating/schools.aspx.

To find your NAEP state coordinator's contact information, visit <u>https://nces.ed.gov/nationsreportcard/states</u> and select your state or jurisdiction from the drop-down menu.

For additional assistance, call the NAEP help desk at 800-283-6237.

"The NAEP team that arrived at our school made the assessment process painless. Everyone on the team previously worked as an educator and interacted well with all of our students."

—Kimberly Wilborn, Guidance Counselor, Sandburg Middle School, Fairfax County Public Schools, Alexandria, Virginia



National Center for Education Statistics (NCES) conducts the National Assessment of Educational Progress to evaluate federally supported education programs. All of the information you provide may be used only for statistical purposes and may not be disclosed, or used, in identifiable form for any other purpose except as required by law (20 U.S.C. \$9573 and 6 U.S.C. \$151). By law, every NCES employee as well as every NCES agent, such as contractors and NAEP coordinators, has taken an oath and is subject to a jail term of up to 5 years, a fine of \$250,000, or both if he or she willfully discloses ANY identifiable information about you. Electronic submission of your information will be monitored for viruses, malware, and other threats by Federal employees and contractors in accordance with the Cybersecurity Enhancement Act of 2015.

This publication was prepared for the National Assessment of Educational Progress by Hager Sharp under contract GS-23F-0024M to the National Center for Education Statistics, U.S. Department of Education.



You can also find NAEP on:

