

RESOURCE/FACT SHEET

Safe Student Lifting and Transfers in the School Setting: A Decision-Making Guide

School-based physical therapists' (PTs') required involvement in students' daily school activities enables students with disabilities to participate in educational activities and access programs and campus facilities. PT's knowledge in ergonomics, biomechanics, safe physical management, lifting, positioning, transfers, and transfer training is essential in school practice, especially for students with physical, multiple and/or complex disabilities. This guide was created as a reference for physical therapists in school systems. Relevant information was obtained from two government agencies: National Institute of Occupational Safety and Health (NIOSH) ² and Occupational Safety and Health Administration (OSHA) ³. This guide is not intended to replace state or local educational policies governing lifting procedures. Please contact your administrator regarding any additional state or local policies or procedures that govern your practice.

NIOSH Recommendations

NIOSH recommends that the average worker lift no more than 51 pounds. This is based on ideal conditions of lifting a stable box from ground to waist height. When lifting or transferring people, however, NIOSH recommends a 35 pound limit ⁴ due to multiple unpredictable variables (i.e. cooperation, ability to participate and understand directions, and muscle tone).

Assessment/Considerations when Creating a Lifting/Transfer Plan:

- Environment (available space for transfer/lifts, equipment, how equipment interfaces with other equipment, storage)
- Staff (number available, individual capabilities)
- Budget (availability of mechanical lifts)
- Student characteristics (ability to participate, seizures, muscle tone, height/weight, behavior/cooperation, precautions, involuntary movements, voluntary movements)
- Training (annually and as needed, documentation of training)

Decision-Making Algorithms: Please find below four commonly encountered lift/transfer situations in school-based practice with algorithms to assist in safe decision-making ⁵.

Figure 1: Repositioning Student on Changing Table: Rolling or Scooting

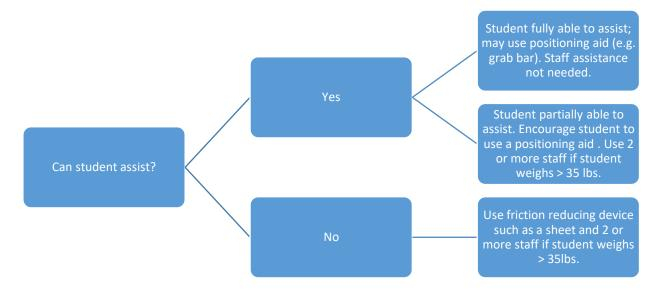


Figure 2: Transfers To/From a Changing Table

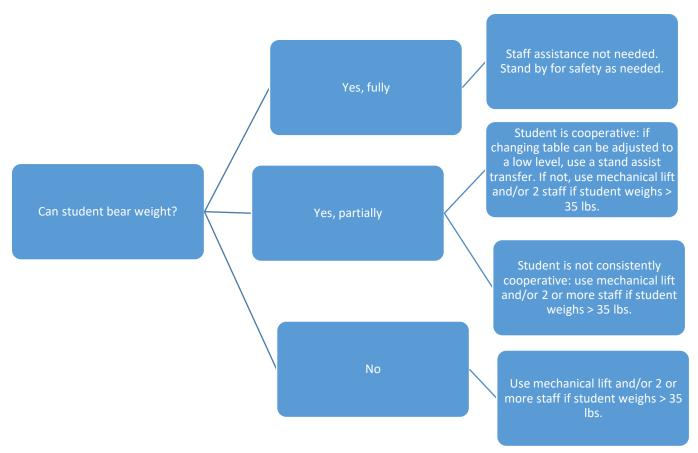


Figure 3: Transfers from Chair to Chair or Chair to Toilet

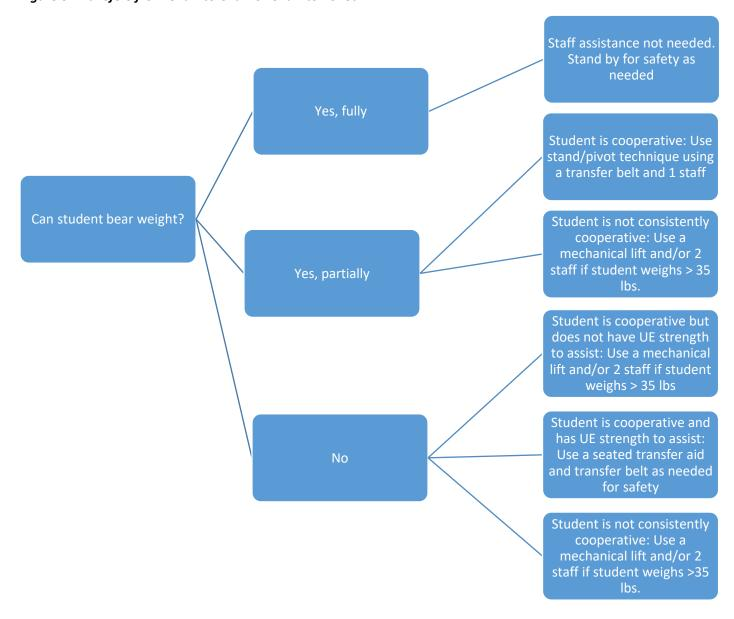
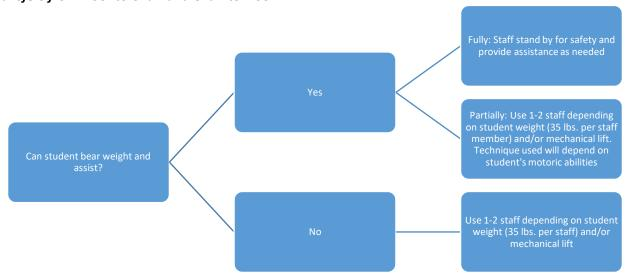


Figure 4: Transfers from Floor to Chair and Chair to Floor



Tips to Build a "Safe Lifting and Transferring" Process in your Local Education Agency (LEA):

- Obtain school and/or LEA administrative and legal review of any lift/transfer guidelines and/or resources prior to dissemination to school staff.
- Integrate lift/transfer process into the student's IEP/504 plan (i.e. student present levels of performance, IEP goals, supplementary aids and services, care plans, and/or assistive technology).
- Partner with administration for support for implementation and to ensure adequate resources.
- Perform environmental assessments (i.e. classroom, bathroom, physical education, community sites).
- Prioritize high risk classes/cases (i.e. children with multiple disabilities or behaviors).
- Consider district budget/budget cycle for ordering of transfer equipment such as mechanical lifts.
- Provide targeted school-staff training in safe lifting/transfers.
- Document staff participation in trainings for compliance and risk management purposes.
- Partner with transfer/lift vendors and schedule trials of their equipment with school staff.
- Become involved early in planning for new buildings and remodeling of current buildings.

REFERENCES

- Barrett J. (2015) Adopting safe patient handling policy in school: An interview with Jill Barrett, MS, PT. [Blog post]. Retrieved from http://www.rifton.com/adaptive-mobility-blog/blog-posts/2015/june/safe-patient-handling-special-education-schools
- Centers for Disease Control and Prevention. The National Institute for Occupational Safety and Health (NIOSH). (2017) Applications Manual for the Revised NIOSH Lifting Equation Retrieved from http://www.cdc.gov/nios/topics/default.html
- 3. Occupational Health and Safety Administration. (2009). *Guidelines for Nursing Homes*. Ergonomics for the prevention of musculoskeletal disorders. Retrieved from https://www.osha.gov/ergonomics/guidelines/nursinghome/final_nh_guidelines.html
- 4. Waters TR. (2007) When is it safe to manually lift a patient? Am J Nurs, 107(8), 53-58.

5. Maryland State Steering Committee for Occupational and Physical Therapy School-Based Programs in collaboration with the Maryland State Department of Education, Division of Special Education/Early Intervention Services. (Revised 2014) Occupational and physical therapy early intervention and school-based services in Maryland: A guide to practice. Appendix D: Lifting and transferring students/children in a school or other school setting. Baltimore, Maryland.

OTHER RESOURCES

- 1. Campo M, Rockefeller K, Harwood K. (2009) Body Mechanics is Not Enough. From: CSM, APTA, Feb. 11, 2009; Las Vegas, NV.
- 2. Campo M, Weiser S, Koenig KL, Nordin M. (2008) Work-related musculoskeletal disorders in physical therapists: A prospective cohort study with 1-year Follow-up. *Phys Ther 88*, 608-619.
- 3. Centers for Disease Control and Prevention. The National Institute for Occupational Safety and Health. (2017) https://www.cdc.gov/niosh/
- 4. Haglund K, Kyle J, Finkelstein M. (2009) Pediatric safe patient handling. *J Pediatr Nur, 25* (2), 98-107. Retrieved from http://dx.doi.org/10.1016/j.pedn.2008.10.001.
- 5. Knibbe NE, Knibbe Hanneke JJ, Crist J. Special approaches for safe handling of disabled children in the netherlands. *Rehabilitation Nursing*. 2008;33(1):18-21. Retrieved from https://search.proguest.com/docview/218273310?accountid=41004.
- 6. Kutash M, Short M, Shea J, Martinez M. (2009) The lift team's importance to a successful safe patient handling program. *J Nurs Adm, 39* (4), 170-175. Retrieved from doi:10.1097/NNA.0b013e31819c9cfd.
- 7. Kutash M, Short M, Shea J, Martinez M. (2009) The lift team's importance to a successful safe patient handling program. *Journal of Nursing Administration*, 39 (4), 170. Retrieved from https://search.proguest.com/docview/207192123?accountid=41004
- 8. Maryland State Steering Committee for Occupational & Physical Therapy School-Based Programs in collaboration with the Maryland State Department of Education Division of Special Education/Early Intervention Services. (2010) Occupational and physical early intervention and school-based services in Maryland: a guide to practice. Baltimore, Maryland.
- 9. Occupational Health and Safety Administration. (2009) *Guidelines for Nursing Homes*. Ergonomics for the prevention of musculoskeletal disorders. Retrieved from https://www.osha.gov/ergonomics/guidelines/nursinghome/final_nh_guidelines.html.

©2018 by the Academy of Pediatric Physical Therapy, American Physical Therapy Association, 1111 N Fairfax Street, Alexandria, VA 22314-1488, www.pediatricapta.org.

Developed by a volunteer workgroup of the APTA's Academy of Pediatric Physical Therapy's School-Based Special Interest Group (chaired by Laurie Ray, PT, PhD). Special thanks to this workgroup which included: Karen Greeley, PT, DScPT; Lori Bartleson, PT, DPT; and Ronnee Greenstein, PT, MS, DPT.

The Academy of Pediatric Physical Therapy provides access to these member-produced fact sheets and resources for informational purposes only. They are not intended to represent the position of APPT or of the American Physical Therapy Association.