WISE Website Workshop

Kina Stringfellow CST - Technical Writer March 8 & 9, 2023



Introduction

- Session Goals:
 - To share available, online resources from DPI
 - To share when each resource is most useful
 - To Bookmark or Not to Bookmark? How to find pages if/when URLs change
 - How to Create a Winning Help Ticket



- CESA Support
- WISEdata Help & "Info, Help and FAQ" pages and Application Help pages
- Release Notes and Data Element pages
- Checklist pages
- KBAs & Notifications portals
- Training and Community Resources
- The Help Ticket
- Search Tips: Finding what you need, when you need it

The WISEdata Help Page & Menu

- A pretty spiffy "one-stop-shop: wisedata/help
- Houses many of the links discussed today
- CESA Support Staff
- Info, Help and FAQ pages
- Uncommon Scenarios
- User Guides
- WISEclassroom

WISEdata
Help
Help Ticket
Knowledge Base Articles Portal (KBAs)
Release Notes
WISEdash Extracts for Choice Schools
WISEdata Annual Tasks Checklist
Career Education: Info, ∽ Help and FAQ
Discipline: Info, Help and FAQ
Language Instruction: Info, Help and FAQ
Roster: Info, Help and FAQ
Special Education Data Reporting: Info, Help and Scenarios
WISE Support Staff:

CESA

CESA Support

CESA: WISE Support Staff

WISE CESA Support Staff

WISEsupport staff are CESA employees contracted by DPI to provide first-tier support for WISEdata help tickets. They can help resolve errors and warnings, investigate data discrepancies with school staff as needed, and answer basic questions about <u>WISEdata</u> Portal.

Note: WISEdata Portal can sometimes get confused with WISEdash. WISEdata Portal is the application used to verify that data is pushed

from your school information system (SIS) to the DPI via the WISEdata API. WISEdash is a data portal that uses "dashboards," or visual collections of graphs and tables, to display data obtained from the WISEdata Portal. <u>WISEdash</u> provides multi-year education data about and submitted by Wisconsin schools. If you do need assistance with WISEdash, work with your local WISExplore support member. Many resources can be found on the <u>Help for WISEdata</u>, <u>WISEdata</u>, <u>WISE</u>, <u>MISE</u>, <u>MISE</u>

We encourage you to connect with your CESA WISEsupport staff to help resolve your WISEdata help ticket needs. Not sure in which of the CESA you're in? Visit the <u>School Districts</u> by CESA webpage or download the <u>CESA map</u> D pdf to help determine which CESA WISEstaff Support person (listed below) to contact:

- wisedata/help/CESA-support
- CESA, name & email
- Updated regularly
- Not the same as the WISExplore support staff
- Use if/when you need help with WISEdata

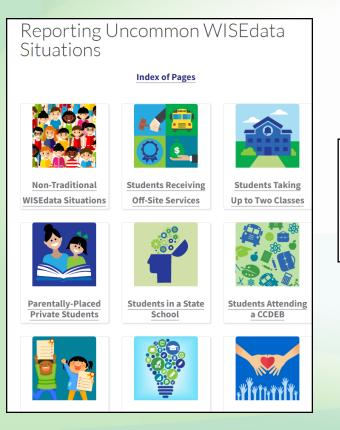
WISEdata: Help page

WISEdata	WISEDMA / HELP FOR WISEDMA, WISED, WISESTAFF				
Help	Llolp for MUSE data MUSE id				
Help Ticket	Help for WISEdata, WISEid,				
Knowledge Base Articles Portal (KBAs)	VVISEstaff	WISEstaff			
Release Notes					
WISEdash Extracts for Choice Schools	i	000			
WISEdata Annual Tasks Checklist					
Career Education: Info, ∨ Help and FAQ	Help Pages	Training & Support Links			
Discipline: Info, Help and FAQ	WISE Home page	WISEadmin			
Language Instruction: Info, Help and FAQ	WISEdata Portal Help	WISEclassroom			
Roster: Info, Help and FAQ	WISEdash for Districts	Data Elements			
Special Education Data Reporting: Info, Help	WISEdash Public Portal	Release Notes			
and Scenarios	WISEhome Information Page	Notification Portal			
WISE Support Staff: CESA	WISEid: Info, Help and User Guide	WISEdata Validation Rules			
Events Calendar 🗸 🤟	WISEstaff: Info, Help and User Guide	Knowledge Base Articles (KBAs) Portal			
Info for Schools 🗸	Career Education: Info, Help and FAQ	WISEid and WISEstaff Bug & Deficit List			
Info for Vendors 🗸	Language Instruction: Info, Help and FAQ	New Choice Schools to WISEdata 🖄			
Reporting Uncommon WISEdata Situations	Special Ed: Info, Help and Scenarios	WISEdash About the Data			
WISEclassroom	Discipline: Info, Help and FAQ	WISEsecure User Roles			
WISEdata Conference 🗸	Roster: Info, Help and FAQ	Submit a Help Ticket			
WISEdata Portal					
History	Snapshot Preparation Guidance	Submit Feedback			
	Uncommon WISEdata Situations				

- Info: on what to submit and how submitted data is used
- Help: on a broad range of aspects per topic, including resource links & the Help Ticket page
- FAQ: covering common & uncommon data submission scenarios

Speaking of Uncommon Situations...

Data Elements for Transgender Students



wisedata/help/portal/uncommon-situations

- Timely and unique scenarios
- Context to the data
- Details for data reporting
- Use if/when you have unusual circumstances around data reporting – L2 validations

WISEdata: Info, Help and FAQ pages

- Formerly separate pages, now all-in-one
- All have been updated (2022)
- All reviewed by SMEs
- Use if/when you need clarity on data



Application User Guides

- Available for WISEadmin, WISEdata/WISEdata Portal, WISEdash Public, WISEdash for Districts, WISEhome/WISEsecure, WISEid/WISEstaff, and School Directory
- WISEgrants Technical Assistance
- The Special Education Team

WISEdata User Guide

WISEdata



Click the links below to navigate to different sections of this page:

What is WISEdata?

WISEdata Annual Tasks Checklist	WISEdata Resource Links
Acknowledgement of Data Submission	Why Use WISEdata?
WISEdata Conference	WISEdata Portal & WISEdata API page
WISEdata Events Calendar	WISEdata Use Cases (Ed-Fi documentation)
WISEdata Portal - login via WISEhome	Help Ticket

What is WISEdata?

WISEdata is a multi-vendor, open data collection system that allows school districts, charter schools, and private schools participating in a parental Choice program to submit data to the Department of Public Instruction (DPI) from the student information system (SIS) vendor of their choice.

WISEdata can do this because it uses an Application Processing Interface (API). This software

- <u>https://dpi.wi.gov/wisedata</u>
- Managed by:
- Customer Services Team (CST)
- Use if/when you're pretty new, as this page provides a general layout

WISEdata Public Portal User Guide

WISEdata Portal and API Help



Click the links below to navigate to different sections of this page:

What is WISEdata Portal?	WISEdata Validations
WISEdata Portal - login via WISEhome	WISEdata Portal Resource Links
Data Submission Process	WISEdata Portal FAQ and Use Case
Data Flow	Help Ticket

What is WISEdata Portal?

The WISEdata Portal (WDP) application is used to verify that data is pushed from your school information system (SIS) to DPI via the WISEdata API.

What is "API"?

API stands for Application Programming Interface. It is a software application that allows DPI's data warehouse to 'communicate' with the many different School Information System (SIS) vendors used by schools across the entire state of Wisconsin. The software used for this is called Ed-Fi Credential, sometimes referred to in shortened form as 'Ed-Fi' or 'Ed Cred'. Visit the Ed-Fi Credential Application web page for more information. This page and others containing more detailed information about Ed-Fi Integration can be found nested under 'Info for Vendors' on the WISEdata left-hand menu.

wisedata/help/portal

- Managed by:
- Customer Services Team (CST)
- Use if/when you're pretty new to stuff. This page sticks to information about the integration of your LEA's SIS to DPI's WISEdata
- Link to the User Group agenda (Resources)

WISEdash Public Portal Help page



- wisedash/help
- Managed by:
- Data Warehouse and Decision Support (DWDS) Team
- Use if/when you are preparing for snapshots since WISEdash shows LEAs the data the DPI has. LEAs must make adjustments in the SIS to change what is reflected on WISEdash.

WISEdash Public About the Data pages

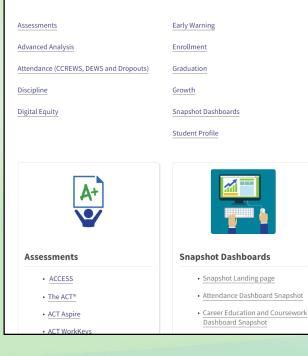
WISEdash Public Portal	WISEDASH PUBLIC PORTAL / WISEDA	SH - ABOUT THE DATA: HOME	
About the Data Pages	WISEdash	n - About the E	Data: Home
Absenteeism			
ACT Aspire	About the Data Pa	ges for WISEdash Public Da	shboards
ACT Graduates		his page displays a collection of all Ab	pout the Data pages available
ACT Statewide	t 👬 💷 🖿 t	o help analyze the data presented on	the current WISEdash Public
Agency		lashboards. This includes a collection pages, and historical about the data pa	
AP Program [®] Exams		onger appear on WISEdash.	
Attendance			
Badger			
Career Technical Education	Click the links below Dashboard ATD pages	w to navigate to different se Dashboard D	ctions of this page: ata File Downloads
Courses	Other Dashboard Support	pages Application S	upport for WISEdash Public
DLM			
Discipline			
Dropouts	Current Dashboar	d About the Data Pages	
Enrollment (Private)	Click the links below to y	view the "About the Data" pages for ea	ch of the current WISEdash
Enrollment (Public) 🗸 🤟	Public Portal Dashboard		
ESSA	ESSA: About the Data		
Forward	WISEdach (Dublic Doctal) About the Data Home: Overview (cor	ning soon!)
Graduation Requirements	Wisedash (Public Portai	About the bata Home. Over view (cor	
High School Completion	60		
Postsecondary Enrollment	X	22	
Special Education Indicators	•		
Truancy	Coursework	Digital Equity	School
WISEdash Historical ~ Data	Career Tech Ed	Digital Equity: (coming	Des Dunil Eusenditures
	breoddaeb	£0001	war Pupil Expanditurae

- wisedash/about-data
- Managed by:
- Data Warehouse and Decision Support (DWDS) Team
- Use if/when you are preparing for snapshots
- WISEdash Public portal does not contain
 PII

WISEdash Districts About the Data pages

Districts - About the Data

Click the About the Data Pages by Topic links below to navigate to different sections of this page:



- wisedash/districtcs/about-data
- Managed by:
- Data Warehouse and Decision Support (DWDS) Team
- Use if/when you are preparing for snapshots. WISEdash for Districts does contain PII.

WISEdash for Districts FAQ page

WISEdash for Districts: Info, Help and FAQ



Click the links below to navigate to different sections of this page:
<u>Cohorts</u> <u>FAFSA</u>

Data and Dashboards

Privacy and Security

Data and Dashboards

- 1. Where can I find more information about data collected at DPI?
 - Please see our Data @ DPI webpage for more information at <u>https://dpi.wi.gov/wise/data-dpi.</u>
- 2. Where does the data in WISEdash come from?
 - Data comes from a variety of sources, including what is submitted by your district through WISEid and WISEdata. Please see the "Welcome" tab in WISEdash for Districts for more details.
- 3. How often will WISEdash information be updated?
 - Information from WISEdata is updated nightly in WISEdash. Some data sources are updated a few times a year while others are annual. The current Data Load schedule is on the Welcome tab.

- wisedash/districts/faq
- Managed by:
- Data Warehouse and Decision Support (DWDS) Team
- Updated info on here about Cohorts

WISEadmin User Guide

WISEadmin: Info, Help and User Guide **& WISEadmin** Click the links below to navigate to different sections of this page: What is WISEadmin? SIS Conversion Guidance Cyber Security Alerts **Snapshot Preparation Guidance** WiSFiP Pupil Count pilot program Immunization Registry Key Performance Indicators WISEadmin Portal - login via WISEhome Local Assessment Data Sharing Agreement WISEadmin Resource Links Membership V Enrollment Help Ticket

What is WISEadmin?



WISEadmin is an abbreviated way of referring to the WISEadmin Portal.

WISEadmin Portal is a WISE application, geared towards district administrative staff (i.e., superintendents, directors, principals) as the users. wise/wiseadmin-portal

- Intro to WISEadmin Portal eLearning
- Managed by:
- Customer Services Team (CST)
- Use if/when you are the District
 Administrator for Snapshot deadlines and submitting Data Errata post snapshot.

WISEhome & WISEsecure

WISEhome and WISEsecure Login Information

What is WISEhome?



WISEhome C² allows authorized users to access DPI web applications and tools in one location. To access DPI applications, log into WISEhome with a WAMS ID or a Google account associated with a district email. Request that your agency's administrator grant you access to an application through the WISEsecure system. You can request access to an application through WISEhome.

Click the links below to navigate to different sections of this page:

Request Access	to a	WISE	Application	

Information for DSAs

Accessing Applications

Information for App Administrators

Google Sign-On Info

Request Access to a WISE Application - Step 1

1. Log into WISEhome using your WAMS ID or your Enterprise Google account.

To gain access to a DPI web application, you will need to request access through WISEhome. All users can gain access to these DPI tools, but the steps to do so are different, depending on your email type and if you have ever created a WAMS account or not. Select the option below that best describes your situation and follow the steps provided.

wise/wisehome-info

- Managed by:
 - Customer Services Team (CST)
 - Use if/when staff obtain new or different roles for WISE secure applications. Learn about the difference between WAMS and Google sign-on methods.

WISEid: Info, Help page

WISEid: Info, Help and User Guide



Click the links below to navigate to different sections of this page:

What is WISEid?	Student Identity Integration
What is a WISEid?	WISEid Resource Links
How Do I Access and Login to WISEid?	WISEid FAQ and Use Cases
WISEid: User Guide	Help Ticket

What is WISEid?



WISE id is a secure web application used to maintain basic demographic information about people in schools. WISE id provides identity management through the assigning of a secure, individual identification number.

Through the use of these unique identification numbers, WISEid aims to prevent some data quality issues, namely duplicate identifiers and

mismatched records, in state and federal reports while also enabling detailed data collection/reporting in other WISE applications. In WISEid, you'll work with person records and their ID codes, including Local Person IDs and WISEids.

wise/wiseid

- Managed by:
- CST and Applications Development Core Apps Team
- Use if/when you need step-by-step instructions with screenshots for Change Requests, Duplicates or Updating Staff Contact info

WISEstaff: Info, Help page

WISEstaff: Info, Help and User Guide



Click the links below to navigate to different sections of this page:

What is WISEstaff?	Resource Links for WISEstaff
How do I Access/Login to WISEstaff?	WISEstaff Reporting Information page 亿
WISEstaff: Suggestions for Getting Started	WISEstaff FAQ & Use Cases
WISEstaff: User Guide	Help Ticket

What is WISEstaff?



WISEstaff is a secure web application within WISEdata used to maintain required information about school staff members.

The WISEstaff data collection facilitates the collection of agency staff demographic and assignment data. The WISEstaff data is used for multiple purposes and satisfies multiple reporting requirements.

One such requirement is the Annual Agency Certification Audit completed by the DPI Licensing, Educator Advancement and Development (LEAD) Team. More details, including a timeline for the current year's audit, can be found on the <u>WISEstaff Annual Data Collection</u> nage.

wise/wisestaff

- HUGE User Guide
- Managed by:
- CST and Applications Development Core Apps Team
- Use if/when you need a broad overview (site map of User Guide), and to access the weekly
 User Group agenda

WISEstaff: User Guide pages

WISEstaff: User Guide



The WISEstaff portal is very nearly identical to the WISEid portal. You should also notice that by clicking on the expander tool (tiny triangle) next to the words WISEstaff in the upper left correr, you can toggle between WISEid and WISEstaff, as some functions in one portal require work to be completed in the other.

Across the top of the WISEstaff portal screen is a dark colored band with the following menu topics:

Home 2 • Home Overview • Data Quality Dashboard	Message Center • Message Center Overview	Person Search • Person Search Overview • Person		Manage Staff Data ☑ • Manage Staff Data Overview
Staff Collection Checklist	 Agency Notifications Change Requests 	Search/Edit Person E	dit	Certify Data Copy Staff Files Enter Aggregate
Staff Collection Checklist Step-by-	 Duplicate Merge Requests 	Contract	5	• Enter Aggregate FTE
Step Guide: Use this to complete steps	Notification Inbox	 Add Assignme 	ents	 Licensing Download
for the Annual Staff Audit.		 View Lice Requiren 		Staff Download
Information on Entity IDs can be found on the WISEstaff Home menu.		 Licensing Informati Create St Report Duplic 	, ion aff	 Upload Staff Dat Validate Staff Data View Upload Results
Reports 🖉 • Reports Overview	Resources C			Help? 🖸 Help? Overview
Admin/Salary Fringe	Assignment	Code List	• WISE	staff help Ticket
Aggregate Staff	Update Con	tact Info	Site	Мар
All Staff	 User Privileg 	ges	• User	Guide
Audit Results	WISEstaff Fe	edback	• Get L	icensing Help
FTE Summary				

- Salary/Fringe Variance
- Salary Report
- Staff Corrections Form

Staff List

WISEstaff: Info, Help and User Guide

WISEstaff: User Guide -Home Menu

WISEstaff: User Guide -Message Center Menu

WISEstaff: User Guide -Person Search Menu

WISEstaff: User Guide -Manage Staff Data Menu

WISEstaff: User Guide -Reports Menu

WISEstaff: User Guide -Resources Menu

WISEstaff: User Guide -Need Help? Menu

- Split by each WISEstaff menu
- Managed by:
- CST and Applications Development

 Core Apps Team
- Use if/when you need step-by-step instructions with screenshots for the Staff Audit, or Entity ID info

WISEstaff Data Collection page

WISEstaff Data Collection: 2022-2023 Reporting Information





WISEstaff Data Collection and Reporting




This page provides districts with information and changes regarding the WISEstaff application. Members who will be interested in this site include district IT staff, software vendors, business manager/department, human resource director/department, staff responsible for completing the data collection, and district administrators.

Please refer to the <u>WISEstaff Reference Guide for Administrators</u> for a brief overview of WISEstaff aimed at District Administrators.

For more WISEstaff help, please view the WISEdata Events calendar. You can join our weekly user group calls and ask questions to support staff who will respond directly to your needs.

- wise/wisestaff/data-collection
- Managed by:
- CST and Applications Development Core Apps Team
- Updated each school year
- Use to view the Assignment Code List, and the timeline on Annual Staff Licensing Audit.

WISEgrants, Tech Assist



Accessing WISEgrants

Users must be granted the appropriate application user security role by their agency to view and

wisegrants

- wisegrants/technical-assistance
- Managed by:
- CST and Title 1Teams
- Bookmark if you have access to WISEgrants

Special Education



• <u>sped</u>

- Managed by:
- Special Ed Team
- Use for very specific Special Education questions and data reporting needs.
- Contact Special Ed Team: <u>support/contact-</u>

special-education

Annual Checklist Page

- wisedata/schools/annual-tasks-checklist
 - Start of each school year
 - Fall snapshot
 - Spring snapshot
 - *annotated modifications for Choice reporting

WISEdata Annual Tasks Checklist

WISEdata Annual Tasks Checklist



Data collection helps LEAs measure growth over time. There are a few busy times in every school year where data collection needs to be as accurate as possible: the start of each school year, and during the fall and spring snapshots.

Each year, DPI collects data from WISEdata in multiple collections for snapshots. This page is intended to be a general guide for helping

you ensure you complete the necessary tasks and prepare the necessary data elements for each of these collections or snapshots.

Note for Private Choice Schools

On the lists below, some steps or data elements do not apply to private Choice schools. Data elements marked with an asterisk (*) symbol do not need to be submitted by private Choice schools.

Start of Year Tasks

To start off each school year, you'll need to complete several important tasks to prepare for the year's WISEdata collections. These tasks include general SIS preparation, collecting student demographic data, uploading WISEids for students and staff, and ensuring that you and other staff have access to the WISEdata applications they need to perform necessary data collection and data quality tasks throughout the school year.

Snapshot page

- wisedata/schools/snapshot-prep
 - Full on details
 - Updated every school year
 - Training and outreach posted for specific needs of Public, Choice and Charter schools
 - Link to ATD Snapshot pages
 - Data Eratta process provided

Snapshot	Preparation Guidance
	WISEdata Visconsin Information System for Education
Click the links belo	ow to navigate to different sections of this page:
What is a Snapshot?	Snapshot Preparation Presentation Slides & Webinars
Who Participates in Snaps	shot? Snapshot Preparation Webpages and Contacts
Snapshot Preparation & 1	Snapshot Resource Links
Snapshot and Data Errata	Snapshot FAQs Help Ticket
	-12
What is a Snapsh	LEAs collect and share data with DPI every day. The data is live, and ever-changing as corrections are made, new information is added and updates are made. A snapshot is static - it is taken on a predetermined date to capture the data that exists in WISEdash at the time of the snapshot.
In general terms, snaps	hots are pieces of data that are copied from active, dynamic tables in

Release Notes

wisedata/help/portal/wise-release-notes

Help

- Every two (2) weeks •
- **WISEdata** •
- **WISEdash** •
- **WISEadmin** •
- **WISEid** •
- **WISEstaff** •

WISEdata	WISEDATA / HELP / WISE APPLICATION RELEASE NOTES	
Help		
Help Ticket	WISE Application I	Release Notes
Knowledge Base Articles Portal (KBAs)	WISE Application Release Notes	
Release Notes	This page includes release notes for the latest p	roduction releases of WISEdata WISEid
WISEdash Extracts for Choice Schools	WISEstaff, and other WISE applications such as new documentation updates in the Website Doc	WISEadmin Portal. You can also learn about
WISEdata Annual Tasks Checklist	release notes, refer to the Archived Release Not	es link under each section.
Career Education: Info, ↓ Help and FAO	WISEdata Release Notes	WISEid and WISEstaff Release Notes
Discipline: Info, Help	WISEadmin Portal, Ed-Fi Credential, and Other WISE Applications	Website Documentation Updates
and FAQ		WISEdash Release Notes

Summer webpage update •

Data Elements

wise/data-elements

 Every field on a data collection portal (SIS, WISEdata portal...) that has information entered

WISE		WISE / DATA AT DPI / WISE	DATA ELEMENTS			
Data at DPI						
Data Disclaimer		WISE Da	ata Elen	hents		
Data Elements		To meet state and fede	ral reporting require	ments, as applicat	ole, public school o	districts and
Data Resources			private schools participating in the Choice program must submit student information to DPI. Here is a list of data elements with links to descriptions of each. Also included are lists or tables of			
Data Requests	~	expected values where		iptions of each. Als	o included are list	s of tables of
Student Data Privacy	~					
Civil Rights Data Collection (CRDC) Support for Districts	•	Download Data	Elements	School Type		
EDFacts: Federal Reporting	5	Search rage		- Any -		
GIS and Maps	~			Ally '		
WISEadmin: Info, Help and User Guide	~	- Any -	• Any -	-	Apply	Reset
WISEhome and	~					

SIS vendors may call the same field by a different name than WISEdata/DPI

Data Element Filters

- Searchable, with filters for:
- Type of school
- Collection filter
 - Newest: School Directory,

School Finance, Digital

Equity

- School year
- Downloadable as a .csv file

- Any -

Attendance Career Education Completion/Exit Digital Equity Discipline (Public only) Dropout Food Service Graduation Plan Language Instruction October 1st Child Count (Public only) Roster School Directory School Finance **Special Education** Spring Demographics Third Friday of September Enrollment WISEstaff - Anv -- Anv -

WISE / DATA AT DPI / WISE DATA ELEMENTS

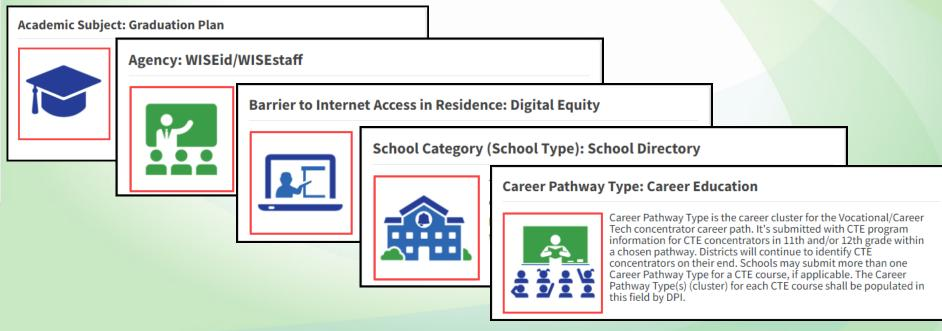
WISE Data Elements

To meet state and federal reporting requirements, as applicable, public school districts and private schools participating in the Choice program must submit student information to DPI. Here is a list of data elements with links to descriptions of each. Also included are lists or tables of expected values where needed.

Download Dat	a Elements			
Search Page		School Type		
		- Any -	-	
Collection	Year			
- Any -	- Any -	-	Apply	Reset

Data Element Icons

- Each page includes the data element name, a description, value/s (as
 - applicable), collection (icon), uses, along with information & FAQ



Knowledge Based Articles - KBAs

- <u>https://dpidynamicsprd.powerappsportals.com/articles-search-page/</u>
- Use for L2 Validation help
- Search the portal, or click the hyperlinks in WISEdata Portal

			WISCONSIN DEPARTMENT OF Public Instruction
DPI Home Articles Search DPI S	chool Directory		٩
Subject	Article Public Numb <u>er</u>	Title	Knowledge Notice Date Article Views 🔶 Keywords
▼	KA-03 Filt	ers	
Notice		Code 🔻	Message
○ Yes	KA-03 🕨 🌖	6376 Q	Invalid 'Grade Level Placement'. Grade provided is outside the low-high range for your school. 0
O No	 0 	6394 Q	Birth date does not match the current value in WISEid.
	KA-03	6816 Q	The School Food Service program association has not been submitted by the school. ()
Apply Filter	KA-03 • 🛞	6476 Q	Invalid Actual Days of Attendance.
			21

Knowledge Based Articles - Notices

- <u>https://dpidynamicsprd.powerappsportals.com/notices/</u>
- Use for communications sent by CST to WISEdata contacts
- Listed by date

		WISCONSIN DEPARTMENT OF Public Instruction
DPI Home Articles Search	DPI School Directory	
Article Public Number	Title	Notice Date 🖊
KA-03788	Join the DPI School Directory Advisory Group!	1/10/2023
KA-03787	WISEdata Portal Update: 2020-21 School Year Removal	1/5/2023
KA-03785	School Directory Closure Announcement	12/14/2022
KA-03781	Follow-up to Heinemann Institute Cyber Alert	11/8/2022
KA-03778	Cyber Incident Alert: Heinemann Institute Malware	11/3/2022
KA-03774	WISEdata Dec. 6 Snapshot Reminder - public districts	10/26/2022
KA-03775	WISEdata Dec. 6 Snapshot Reminder - Choice Schools	10/26/2022
KA-03770	Cyber Incident: FBI message about calls to schools claiming an active shooter (Sept. 2022)	10/3/2022

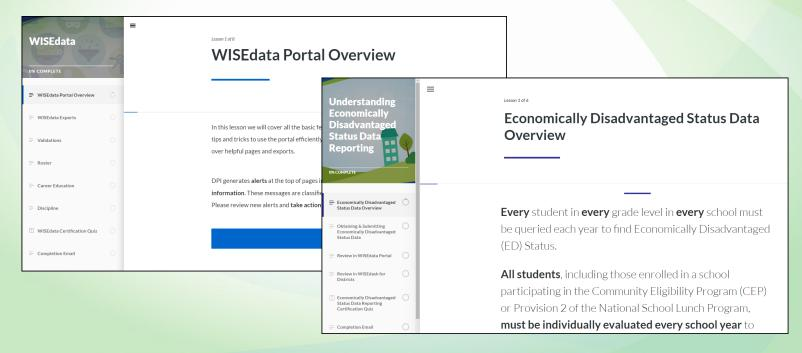
Training Resources

- <u>wisedata/wise-classroom</u>
 - eLearnings
 - Quick Training Videos
 - Quick Start Guides
 - Mini-Tutorials



eLearning

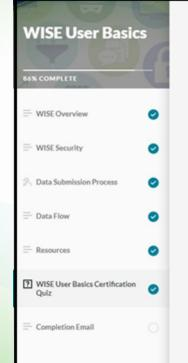
Guided instruction courses on WISE applications and workflow

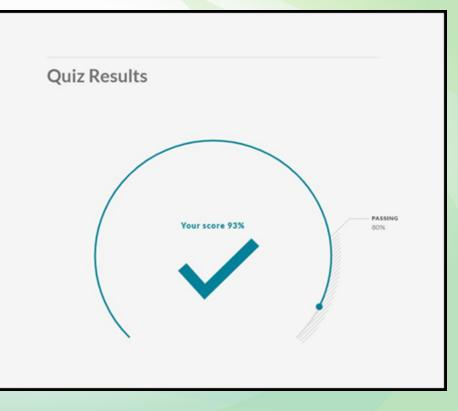


eLearning Quiz

 Quizzes help reinforce learning

 Certificates mark completion of a course





Mini-Tutorials

- Introductory or refresher-level training for WISE applications, and features within those applications
- Covers:
- WISEdata and WISEdata Portal
- WISEid and WISEstaff



Quick Start Guides

- For beginning of the year, first time users of WISEid:
- Choice and Public options

WISEid Quick Start Guide fo	or
Choice Schools	

Brief Step-by-Step Guide to Obtaining WISEids for Students

1. Gather Student information required to request WISEid numbers and enter into your SIS:

a. Student Legal Name

b. Race/Ethnicity

c. Date of Birth

d. Gender

e. Parent / Guardian Name and relationship

2. Export list of students. Typically a report or utility is available within your local student information system (SIS) that allows you to create a WISEid Person upload file for the students enrolled at your school. Please contact your SIS vendor for questions on how to use the WISEid functions within your product.

3. Log in to WISEid via WISEhome ☑.

WISEid Quick Start Guide for Public Schools

Brief Step-by-Step Overview

 Get a list of students who need WISEids. Typically a report or utility is available within your local Student Information System (SIS) that allows you to create a WISEid Person file for the students enrolled at your school. Please contact your SIS vendor for questions on how to use the WISEid functions within your product.

2. Log in to WISEid via WISEhome

3. Upload the file from Step One

4. Monitor the Results page until the files show a complete status.

5. Review and complete Match reviews.

 Download a WISEid by Student Local Person ID file to import WISEids back into your local SIS.

7. Review records that have upload errors and make corrections within your SIS.

WISEid: Info, Help and User Guide

Student Identity Integration

WISEid - Choice Quick Start Guide

WISEid - Public Quick Start Guide

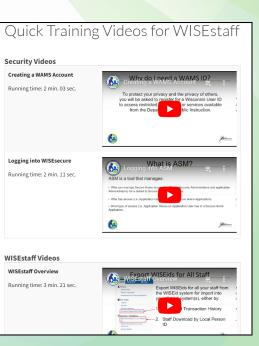
WISEid Release Notes

Quick Training Videos

Visual and auditory learners, new users or in need of a refresher

Quick Training Vi Portal	deos for WISEdata
These short videos provide an overview of	several topics key to the WISEdata Portal.
WISEdata Portal Running time: 1 min. 28 sec.	
Completing The DSA Set-Up Form (For Choice School Administrators) Running time: 2 min. 24 sec.	Completing the DSA Se :
WISEhome Running time: 59 sec.	
Assigning User Roles In Application	COLO POLIC INSTRUCTION AT

ideo Name	Embedded Video				
Creating a WAMS Account Running time: 2 min. 03 sec.	Why do I need a WAMS ID? Creating a WAMS.				
Completing the DSA Set-Up Form (For Choice School Administrators) Running time: 2 min. 24 sec.	Completing the DSA S :				
Logging into WISEsecure Running time: 2 min. 11 sec.	What is ASM? Logging in Do SM = : Arrow of the Internet.				
Delegating an WISEsecure Role Admin (Application Administrator) for WISEid	Assign User to Role				



WISE Events Calendar

- wisedata/events/month
 - Lists all training offered
 - WISEdata
 - WISEstaff
 - CTE
 - more

WISEdata Events - Month

January 2023

Sun	Mon	Tue	Wed	Thu	Fri	Sat
1	2	<u>3</u>	4	<u>5</u>	6	7
		WISEstaff User	New User	CTE Data		
				CTE Data		
8	9	10	11	12	13	14
		WISEstaff User				
		WISE User				
15	15 16	17	18	<u>19</u>	20	21
		WISEstaff User		Perkins Data		
		New Career				
22	22 23	24	25	26	27	28
		WISEstaff User				
	WISE User					
29 30	<u>31</u>	1	2	3	4	
		WISEstaff User				
		< Previo	ous	Next >		

Weekly User Groups

- Join weekly via MS Teams
- Monthly New User Group
- Hosted by live DPI staff
- Questions asked and answered
- 1st Wed: New Users (1:30 3pm)
- Tuesdays: WISEstaff (11am Noon)
- Tuesdays: WISE User Group (1:30 2:30 pm)

WISEDATA / EVENTS CALENDAR / WISESTAFF USER GROUP CALL

WISEstaff User Group Call

Event Date

Tuesday, January 24, 2023 - 11:00 a m to 12:00

Add to Calendar

Event Description These weekly user group Tuesday, 04/11/2023.

Link to the <u>WISEid / WISE</u> browser's address:

https://docs.google.com/ usp=sharing.

Location Join on your computer,

Click here to join the me

Meeting ID: 228 617 211 8 Passcode: XCYCgS

Download Teams 🗹 | Joir

Or call in (audio only)

+1 608-620-9781,316584664# 🗹 United States, Madison

Phone Conference ID: 316 584 664#

Find a local number 🗹 | Reset PIN 🗹

Learn More 🗹 | Meeting options 🗹

Event Date

WISEDATA / EVENTS CALENDAR / WISE USER GROUP WEBINAR

Tuesday, January 24, 2023 - 1:30 p.m. to 2:30 p.m.

WISE User Group Webinar

Add to Calendar

Event Description

Please join us for a weekly WISE User Group Webinar Tuesdays 1:30-2:30 p.m. from September through December. We will cover updates, demos, and QA for WISEid, WISEdata, WISEdash, and Career Education. View information and enter questions directly in the agenda.

Location

Click here to join the meeting 🗹



 Connect with DPI staff and professionals from other agencies to ask questions and share your knowledge

•

٠

-Need a Gmail Q Search Currents O Currents Communities \sim account to join What do you want to share? ---WIDPI **WISEdata** (private or Beth Zimmerman 32w ago in ed-fi API 1762 members - Private Does anyone know if there will be a webinar scheduled to set up 2021-22 EDfi? professional) 15 5 WI DPI WISEdata Show all 17 comments Member Learn about Jaidaa Shafaei: Thank you for your question, Beth. Please reach out to your SIS vendor. Normally the vendor will be the one to set these webinars up... Q Search Community Diane Degen: Following upcoming events Faith Mentink: +Jaidaa Shafaei I was told today that Campus will come out with info in Aug Filter ~ All posts Add a comment and news

Google Current Links

- Google Community for General WISEdata Discussion
- Google Community for Choice Schools WISEdata Discussion

Community Resources

Google Communities

CESA Support

User Groups

WISEdata

WISE CESA Support Staff

WISEdata for Choice Schools

WISEstaff

WISE User Group

Helpful Tips for Help Tickets

Submits to DPI or CESA (CESA • supports WISEdata Portal) **Best way to communicate a** ٠ problem or ask a question WISEdata routed to CESA first • **CESA** DPI School WISEsupport

Team



Submit

Start a Help Ticket

Help Ticket Process

- Submit a ticket
- CESA / DPI supports
- A member of the Customer Services
 Team will respond to your ticket and personally help you find the solution

Vivate School Please Select Private School, if you have NOT chosen District Application * Please Select Application First Name * Please Enter Your First Name Last Name * Please Enter Your Last Name Phone Number *	
Application * Please Select Application First Name * Please Enter Your First Name Last Name * Please Enter Your Last Name Phone Number *	
Please Select Application First Name * Please Enter Your First Name Last Name * Please Enter Your Last Name Phone Number *	
First Name * Please Enter Your First Name Last Name * Please Enter Your Last Name Phone Number *	
Please Enter Your First Name Last Name * Please Enter Your Last Name Phone Number *	
Last Name * Please Enter Your Last Name Phone Number *	
Please Enter Your Last Name Phone Number *	
Phone Number *	
(_)	
Email Address *	
What is the best email to contact you at?	
Description of the issue *	

Start a Llala Ticket

Help Tickets and PII

- Personally Identifiable Information (student or staff)
- Student Name and WISEids
- Help Tickets are secure ok for PII
- Email is NOT secure NOT ok for PII

Please Select District	
Private School	
Please Select Private School, if you have NOT chosen District	
Application *	
Please Select Application	
First Name *	
Please Enter Your First Name	
Last Name *	
Please Enter Your Last Name	
Phone Number *	
ш. <u></u>	
Email Address *	
What is the best email to contact you at?	
Description of the issue *	
·	
DZV8Q4I	
Senerate a new image	
Play the audio code	
Enter the code from the image	

Things to Write on Your Help Ticket

- 1. How urgent is this issue? Write down your contact information and the relative priority of the issue against other outstanding requests.
- 2. Where did the error occur? Where were you when you experienced this issue which application, which screen?
- **3. What did you expect to happen?** Provide details on what you expected to happen versus what actually happened. Break each error into a separate paragraph.
- 4. Did you attempt to fix the problem? If you attempted to troubleshoot, provide the steps you took and their results.
- What did it look like on your screen? Provide documentation, details, and screenshots when possible.

Not Great Help Ticket Examples

- I am missing data.
- My count is not correct.
- I cannot log in.
- A student who was fine is now throwing an error.
- I have errors that I cannot fix.
- The site is broken.

Great Help Ticket Examples

- I have these specific students who are missing these specific pieces of data (sSEPA records, graduation records, discipline).
- My 3rd Friday count is not correct. I am missing two students; they are...
- I cannot log in to the WISEhome or WISEid application, etc.
- Student WISEid (XXXXXXXX) is now throwing error 6464, and I can't figure out why.
- How do I fix error 6464?

Search Bar Tips

- Quotation marks (""), and/or, and the minus sign (-) provide better results
- "Exact Words": "WISEstaff reports" provides results for those words together
- And: provides results for both terms, but not necessarily in that order
- Or: provides results for either term, even if they're on different pages
- " ": Minus sign is like the word 'not' it excludes what you don't want
- For example: wisedata portal provides results that contain WISEdata, but do NOT include the word 'portal'

The 'Submit Feedback' Button

- Yes, we read it
- And we use it to help prioritize our workload to provide improved experiences based on your feedback
- As with Help Ticket tips, the more specific you are, the better service we can provide
- Please tell us what you'd like to see online!

Submit Feedback About This Webpage



~ Thank you! ~