Title I, Part A



TITLE I, PART A

WASBO Federal Funding Conference 2016

Shelly Babler Michael Hickey

FEBRUARY 2016


Learning Objectives

- Provide an overview of the laws and statutes regulating the funds,
- Explain how Title I, Part A, funds are allocated to districts.
- Demonstrate how the funds are distributed to eligible schools, and
- Discuss other issues regarding fiscal compliance.

Who's in the audience?



- I'm not working on Title I yet, but I will have Title I responsibilities next year.
- 2015-16 was my first year working with Title I and the ESEA application.
- I've been working on Title I for more than a year but less than three years.
- I've been working on Title I for more than three years.



Every Student Achieves Act (ESSA)

- ESEA was reauthorized as Every Student Succeeds Act (ESSA) on December 10, 2015.
- Consolidated Appropriations Act, 2016 (signed on December 18, 2015).
- Title I will continue to operate in the 2016-2017 school year under the plans, procedures, and requirements that are in place for the 2015-2016 school year.

ESEA and Title I, Part A

• Elementary and Secondary Education Act (ESEA) of

1965.

 Title I, Part A funds are targeted to high-poverty school districts and provide supplementary education to students who are educationally disadvantaged or at risk of failing to meet the state standards.

Every Student Achieves Act (ESSA)

- Julia Martin will provide an overview during a breakout session at 9:15 tomorrow.
- DPI is awaiting guidance from USDE for implementation regulations.
- 2016-17 DPI will develop and provide technical assistance to LEAs to implement ESSA in 2017-18.
- During the 2016-17 school year, LEAs must continue to follow the rules and regulations under NCLB.

U.S. Department of Education WI Department of Public Instruction (SEA-State Education Agency) Local School District (LEA- Local Education Agency) Title I School

Allocation of Funds to LEAs



- The formula is based on:
 - o the state's average per pupil expenditure, and
 - o the LEA's count of children from low-income families.

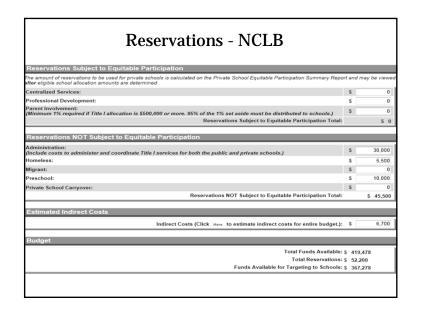
US Census Bureau Small Area Income and Poverty Estimates (SAIPE) are used to determine poverty.

Allocation of Funds to LEAs Financial Basic Targeted Concentration Incentive X X X X **15% Poverty Percentage** X X X 14.99% X X X 5.00% X 4.99% X 2%

Reservations - NCLB



- Parent Involvement:
- o Required if the allocation is greater than \$500,000.
- One percent must be reserved for parent involvement activities.
- Other Services: Including, but not limited to, centralized services, professional development, services to eligible students who do not attend Title I schools (i.e. homeless or migrant students), additional resources for Title I Focus and Priority Schools, etc.
- Administrative Costs: (Optional) Approved indirect rate + up to 10% of the allocation for direct administrative costs.



Title I School Eligibility


- (13)
- Based on the number of children in poverty in an attendance area (school).
- Includes children who attend private schools both inside and outside of the district and live in a school's attendance area.
- Enrollment count for all students must be done on the same date.

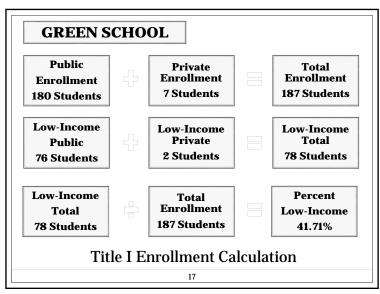
BLUE SCHOOL Public Private Total Enrollment Enrollment Enrollment 84 Students 531 Students 447 Students Low-Income Low-Income Low-Income **Total** Private **Public** 8 Students 226 Students 218 Students Low-Income Percent Total Enrollment **Total** Low-Income 531 Students 42.56% 226 Students **Title I Enrollment Calculation** 15

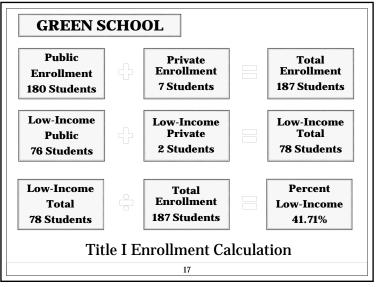
Title I School Eligibility



- LEAs may use one of the following measures:
 - o census data,
 - o National School Lunch Act data,
 - o W-2 data.
 - o Medicaid data, or
 - o a composite of the above measures.
- Private schools do not have to use the same measures as the LEAs, but should use a comparable measure.







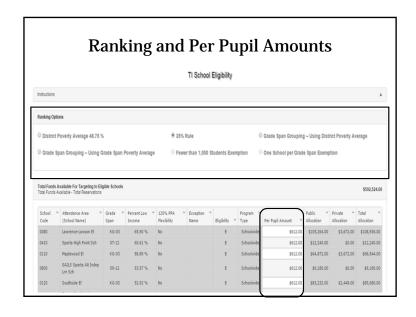
(18) ❖ An LEA's poverty average ❖ Grade span grouping using the LEA's poverty average **❖** Grade span grouping using the grade span's poverty average ❖ 35 percent rule ❖ Fewer than 1,000 students exemption **❖** Only one school per grade span exemption **Options to Rank Schools** 18

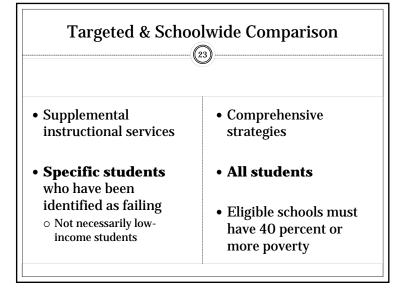
Determining Per Pupil Amounts - NCLB

- Per pupil amounts are determined for *each* school.
- The same per pupil amount can be allocated for each eligible school.
 - O Lower per pupil amounts may be allocated for lower poverty schools.
 - A school *may not* receive a lower per pupil amount than another school that falls below it in rank order.

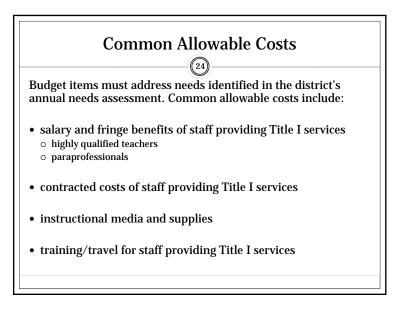
Determining Per Pupil Amounts

Attendance Area (School)	Grade Span	Percent Low Income	Per Pupil Amount	Attendance Area Allocation
Red School 165 low income students	K-5	47.41%	\$502	\$82,830
Blue School 226 low income students	K-5	42.56%	\$501	\$113,226
Green School 78 low income students	K-5	41.71%	\$501	\$39,078
20				





Title I Equitable Services for Private Schools Private school amount for services (Low-income private school students) (the private school student's public attendance area per pupil amount) + the private school's share of reservations subject to equitable participation. Title I services are designed to meet the needs of private school students as determined by the consultation. Title I services provided by the public school must supplement the private school's educational services (similar to a targeted assistance school).



Is it allowed?



- This is the most common question LEAs ask DPI.
- This is the most common question DPI consultants ask each other.

The answer is:

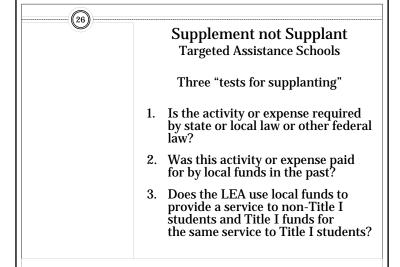
It depends.



Supplement not Supplant Schoolwide Schools

Three "tests to determine allowability"

- 1. Did the school receive its full share of local funds?
- 2. Is the proposed budget item addressing an educational need?
- 3. Is the proposed budget item meeting needs identified in the schoolwide plan?



Other Financial Requirements



- Maintenance of Effort
 - o To demonstrate state/local effort is maintained
- Comparability
 - To demonstrate that LEAs provide comparable state/local resources to Title I schools and Non-Title I schools
- Time and Effort
 - To demonstrate that staff charged to the federal program actually worked on the federal program

Grant Period & Carryover Policy



Fiscal Year: July 1 to June 30

LEA's Allocation* Less than \$50,000

 There is no limit on the amount of funds that can be carried over from yearto-year. LEA's Allocation* Greater than \$50,000

- LEAs may carryover 15% of the total allocation.
- LEAs must apply for a waiver to carryover more than 15% if the total allocation. This is only allowed once every three years.

* Allocation plus any TII-A funds transferred to TI-A

Claim Process



- Use the ESEA Application to make claims online.
- o Claims are formatted to the PI-1086.
- o Claim forms will reflect the most recently approved budget.
- Submit electronic claims at least quarterly *(encouraged).*
- Make a copy of the **final claim**, sign it and submit it to DPI.

Contacts



- Title I Education Consultant Directory
- o http://dpi.wi.gov/title-i/consultant-directory
- Title I Network Coordinators
- o http://dpi.wi.gov/title-i/network/contacts